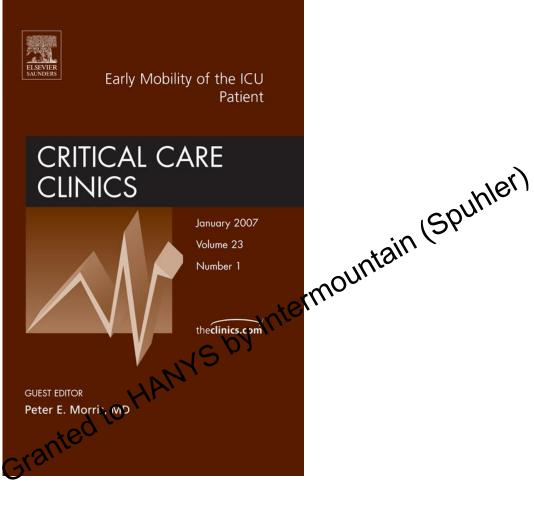
Provided for non-commercial research and educational use only. Not for reproduction or distribution or commercial use.



Remains the second seco

All other uses, reproduction and distribution, including without limitation commercial reprints, selling or licensing copies or access, or posting on open internet sites, your personal or institution's website or repository, are prohibited. For exceptions, permission may be sought for such use through Elsevier's permissions site at:

http://www.elsevier.com/locate/permissionusematerial



Crit Care Clin 23 (2007) 81-96

CRITICAL CARE **CLINICS**

Transforming ICU Culture to Facilitate Early Mobility

Ramona O. Hopkins, PhD^{a,b,*}

^aDepartment of Medicine, Pulmonary and Critical Care Division, LDS Hospital,

In avenue and C Street, Salt Lake City, UT 84143, USA Brigham Young University, 1082 SWKT, Provo, UT 84602, HOMMEN Ill respiratory failure patients free Divertion have long ICU stays, and as a North Americ Critically ill respiratory failure patients crepulatly require mechanical ventilation, have long ICU stays, and account for 3% to 6% of ICU admissions [1]. In North American adult ICPs approximately 40% of patients are ventilated mechanically (some oth respiratory failure) during ICU treatment [2]. Patients with projoged mechanical ventilation use 37% of ICU resources [3,4]. Critica Care costs account for approximately 1% of the United States gradient product, or \$90 billion [5]. The cost of care Although reducing costs is improve outcomes in critically ill patients. for patients sequiring long-term mechanical ventilation is a national problem. Although reducing costs is important, it is equally important to

Available literature suggests that interdisciplinary collaboration and a coordinated approach to management improves short-term quality and outcomes while reducing costs [6–11]. Growing interest in reducing costs for patients requiring long-term mechanical ventilation has led to development of different care delivery models, but none have been tested in scientifically rigorous clinical trials [12]. Nonetheless, financial pressures, coupled with increasing expectations from regulators, payers, and consumers are

^{*} Corresponding author. Critical Care Medicine, LDS Hospital, Eighth Avenue and C Street, Salt Lake City, UT 84143.

E-mail address: ramona.hopkins@intermountainmail.org (R.O. Hopkins).

changing health care delivery systems. Integrated, outcomes-oriented systems of care delivery are needed. As such, the authors developed an ICU with a culture of improvement, focusing on reliable implementation of known best practices while improving care. These efforts resulted in the creation of the respiratory ICU (RICU) at LDS Hospital.

ICUs are complex systems. Most ICUs were not planned thoughtfully or derived from outcomes data. Rather they evolved incrementally, and they may be inadequate to support needed changes [13]. According to Langley and colleagues [14], improving system performance involves three important steps.

- outcomes in critically ill respiratory failure patients, and secondarily **Spunier** what change can be made that will result in an in 1. What is the goal to be accomplished? The authors wanted to improve
- 2. What change can be made that will result in an improvement? The authors thought that management of the entire course we respiratory failure, through their care process model, might achieve these results results.
- 3. What would indicate that a change is an improvement? The authors selected outcome measures to confirm progress. Documenting real change over time may be accomplished efficiently using time series plots. Several time series plots were woulded to show changes achieved in the RICU. The authors also have the techniques of Langley and col-leagues [14], using the plan-do-study-act rapid improvement cycle.

Development of the respiratory failure care process model

Refore the development of their respiratory failure care model, the authors splittrospectively reviewed data for all patients treated in the ICU at LDS Hos-pital from June 1, 1995, through May 31, 1996. Of the 4424 critical with tients, 112 (2.5%) had remine mean hospital length of stay was greater than 3 weeks, accounting for 29% of ICU patient days and 53% of mechanical ventilation days. Total hospital average cost per case for the group was \$121,000 in 1996 United States dollars. These patients were cared for in all four intensive care units at LDS Hospital, and half required prolonged stays in rehabilitation units or extended care facilities. Approximately 40% of the patients who were employed before their illness had not returned to work at 1 year after hospital discharge (C. Jane Wallace, RN, PhD, LDS Hospital, unpublished data, 2000). These data prompted the development of the RICU at LDS Hospital, designed for the express purpose of treating respiratory failure patients. A care process model also was developed using a multidisciplinary, research-based approach designed to prevent pressure ulcers, prolonged immobility, deconditioning, oversedation, stress gastritis, deep venous thrombosis, inadequate nutrition, sleep deprivation, and infectious complications. The authors predicted that

this model would decrease mechanical ventilation days. The care process model differs from traditional care in the following ways:

- A care manager with extensive clinical experience is assigned to coordinate care activities for the entire hospital stay.
- A multidisciplinary standard care process designed by practicing clinicians guides care in all patients.

Outcomes-oriented data are collected.

Interdisciplinary documentation is used.

Tools to manage the care process were developed.

Longitudinal outcome data are collected.

develop and implement.

The clinical team includes an outcomes research manager, clinical para ysicians, nursing, respiratory thereas manager (generally an advanced practice registered nurse), physician eader, physicians, nursing, respiratory therapy, physical therapy, Occupational therapy, rehabilitation, pharmacy, and dieticians. The clinical care manager and the attending physician, along with other members of the interdisciplinary team, use the care process model to fernion te a care plan for each RICU patient. Patients with respiratory failer receive standardized:

Sedation and paralysis administration Mechanical ventilation order Stress ulceration prophoaxis Deep venous throngoosis prophylaxis Nutritional support Permission Prevention or treatment of the Prevention of the Preven Prevention or treatment of infectious complications

Point-of-care tracking allows the clinical care manager to assure that the care process is used and to document its effectiveness or reasons why it was not used for each patient.

Implementation of the respiratory care process model

To implement the care process model, the authors had to make significant changes in the RICU, which included changes in how the RICU staff worked together. Teamwork and collaboration in the ICU too often is nonexistent between disciplines, or at best is fraught with problems [15,16]. Clemmer and colleagues [17] argue that working together to attain a common purpose is inseparable from change. To effect change, the authors needed cooperation of multiple disciplines, including physicians, nurses, respiratory therapists, physical therapists, and critical care technicians.

During development of the care process model, the authors found many aspects of ICU care that required substantial change. Using a theoretical framework of eight stages of change [18], the authors described the implementation of the care process model in the RICU. Each of the eight stages of change has a corresponding pitfall. The authors encountered significant challenges opposing change in each stage.

Stage 1: establishing a sense of urgency

Early on, an ICU nurse followed patients through the hospital course course of critical care had long-term side effects that were barriers to resputie covery. One was the physical deconditioning brought on by illness, here's sedation, and prolonged bed rest. The identification of barriers to resulted in a sense of resulted in a sense of urgency to create a process of care the would connect hospital day 1 with the day of discharge, thereby providing activities that would circumvent complications commonly visociated with critical illness.

This perspective was absent in colleggues from traditional ICU backgrounds. The ICU staff caring for patients in the initial phases of respiratory failure had no experience with mentual patient outcomes, such as rehabilitation or nursing home placement, so they could not link early treatment choices with long-term outcomes. Because the RICU was staffed with criti-cal care nurses where a traditional ICU background, they shared the sense of gency to create a process of care centered on improvement in both short and long-term outcomes.

Permission to real and long-term outcomes. Successful transformation requires a guiding coalition that consists of the unit nurse manager, physician director, and a small number of the most influential people who share a commitment to change. One obstacle to creating a significant guiding coalition was the lack of evidence and/or data supporting activity as an essential part of ICU care. The authors conducted a 1-year pilot study that included early activity in respiratory failure patients on mechanical ventilation, which showed a favorable trend in decreasing ICU length of stay, days on mechanical ventilation, and hospital costs. These results, however, did not change traditional ICU staff practices, requiring creation of a physically detached ICU with a new culture. In this environment, the authors developed a small group of nurses and physicians willing to try a new approach. The authors continued to develop and implement the care process model while they collected data and gained the experience to better articulate a new model of care for respiratory failure patients.

The area of early mobility therapy for ICU patients is conceptually new for hospital administrators and most ICU caregivers alike. There are few published studies to use in defense of staff requirements for early mobility teams. In this light, the authors had limited success in communicating their impetus to change the process of care to hospital administrators. One potential roadblock in their interaction with hospital administrators was the inability of the hospital's accounting system to evaluate revenue in terms of dollars saved by new approaches in the RICU. Furthermore, concentration of the most complex and lengthy cases in a single ICU resulted in a quite a different budget report for the RICU, when viewed from average cost per day of ICU care (Fig. 2) were more fair ways to judges putter the RICU. Fortunately, the RICU appeared favorable to administration by relieving other hospital ICUs of difficult-to-wean patients improving ICU patient flow through the hospital. Ultimately more ICU beds were needed to treat critically ill patients, so the RICU remained open. Stage 3: creating a vision Both unit leaders and staff songht a process of care for the entire

continuum of care. The authors Oncentrated on the following related areas:

Reducing oversedation

Increasing early activity

Encouraging sleep to reduce delirium and allow for physical conditioning aning from mechanical ventilation

protection in newly extubated patients

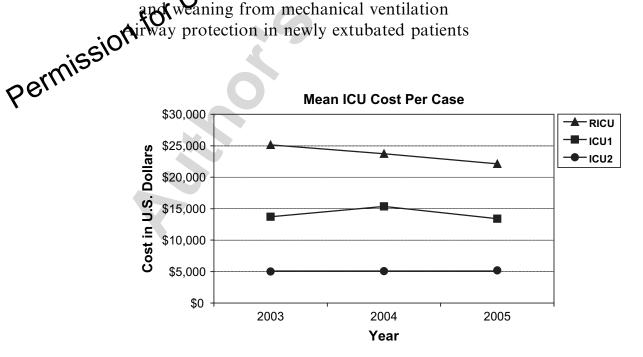
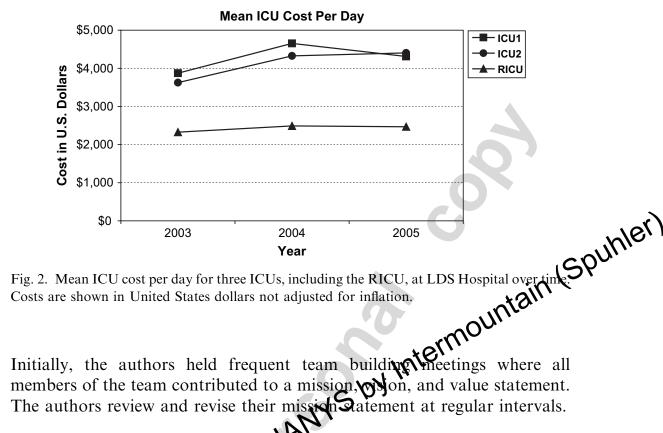


Fig. 1. Mean ICU cost per case for three ICUs, including the RICU, at LDS Hospital over time. Costs are shown in United States dollars not adjusted for inflation.



Stage 4: communicating the vision HA

Because the authors decreased to change care across the continuum, communicating the process & care in all clinical areas was necessary. The RICU typically does not admit respiratory failure patients from outpatient settings **Permis** Permis detroit settings are admit-solution of the corresponding processes of care needed to be initi-before transfer to RICU. Hence the set activity early in the ICU course. Educational presentations therefore were made to the other ICUs and acute care areas. Unfortunately, the authors were unable to create support for their process of care in other ICUs.

Stage 5: empowering others to act on the vision

In interactions with the hospital leadership, the RICU team members perceived limited enthusiasm at many levels for the atmosphere of change represented by the RICU. Although the RICU team members sought similar practice changes outside of the RICU, the team was not able to convince management and physicians to require activity as part of clinical care outside of the RICU environment. Individual clinicians are allowed to determine patient care, and the RICU team members perceived a wide variation in the continuum of care outside of the RICU. The authors have removed

this obstacle partially by moving patients to the RICU much earlier in their hospital course. Initially, the average time from hospital admission to RICU admission was 7 to 10 days [19]. Currently the average time to RICU admission is 2 to 3 days.

One obstacle to patient activity in the ICU is coordination of care. Ensuring twice-daily activity for patients, without increasing staffing, required restructuring of patient care. The authors conducted a cross-training course that allowed the staff to share certain tasks. For instance, registered nurses could do a respiratory treatment if the respiratory therapist was busy walking a patient. Physical therapists learned to disconnect arterial lines and learned to be flexible, work well together, and plan their day around the sputtler in creation of the significant obstacle in creation of the second second

nurses who agreed with the vision of the care process model Ohitially, the authors tried to hire experienced nurses from the other ICUs at LDS Hospital to work in the RICU. With the exception a few senior ICU nurses involved in the culture change, many potonial ICU nurse applicants for the RICU articulated opinions that die not support the early mobilization of sick patients. Commonly, an opinion was expressed that patients should be sedated deeply to facilitate patient comfort and the administration of care. Therefore, the authors hired new ICU nurses and exposed them to the RICU culture from the ground up, rather than try to re-educate estab-lished ICU nurse. USÊ

permission one short-term win west the number of admissions to the RICU increased, the number of staff hired also increased. One problem the authors encountered was involving respiratory therapy colleagues in the care process model to teach and provide care for patients. Initially, the RICU team was unable to hire an experienced respiratory therapist who shared the vision for change in care. What the RICU team respiratory therapist lacked in clinical experience, was made up for in enthusiasm and energy. Another short-term win was the selection of this respiratory therapist to serve in the role of shift coordinator. This role required the ability to serve as a resource to the rest of the staff, which generally is reserved for registered nurses. Using this experience, the authors created a cross-training program for respiratory therapists and registered nurses that produced greater efficiency in care delivery and improved knowledge transfer, resulting in stronger staff skills and greater teamwork and collaboration.

HOPKINS et al

A third short-term win was the increased activity in RICU patients, and secondary benefits of activity such as reduced sedation. Participating in activity requires the patient to be neurologically responsive, which in turn requires appropriate administration of sedation. The authors also explored alternative medications for sedation that do not cause respiratory depression or drive the level of consciousness to one that excludes participation in activity.

Stage 7: consolidating improvements and producing still more change

Consolidating improvements to produce more change began to happen quickly once the team reached a level of maturity. An example is the authors' sleep work in critically ill patients. Sleep deprivation and poor sleep quality are common in critically ill patients [20,21]. The authors therefore made recording nighttime sleep duration a priority in all RICU patients.

After adding sleep to their usual computerized nursing charting package, the authors expected that sleep would be charted regulart. This expectation, of course, was not realized. After several rounds of staff education, sleep charting improved to approximately 80% of the time. This was short of the authors' goal of greater than 90% compliance. Therefore, the authors implemented a formal consolidation process, where they tracked noncompliance with sleep charting, providing regular feedback to the staff. The initial measured noncompliance the for charting sleep in RICU patients in January of 2004 was 14% (rig. 3). The results of the consolidation effort are seen over the encoding 24 months, where the authors improved the noncompliance rate to 0% in August of 2005. The subsequent rebound to about

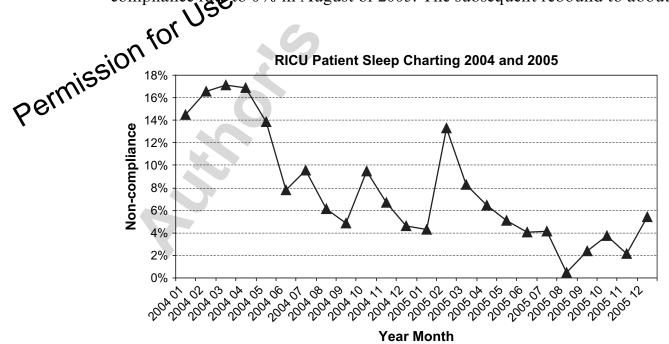


Fig. 3. Noncompliance in nurse charting of patient sleep in the RICU over time, with a goal of greater than 90% compliance. By March of 2005, the authors had greater than 90% compliance in sleep, which remains over time.

5% noncompliance was expected, but could be subjected to further maintenance measures. The 95% compliance rate, however, met the authors' goal of greater than 90% compliance, so they continue to track sleep charting using time series data to determine if further intervention is required. All improvement projects, including early activity, must receive such maintenance if there is to be long-term cultural change.

Stage 8: institutionalizing new approaches

The authors developed and posted a goal grid that allowed the staff to see all the projects currently under way to improve patient care. Each staff member is part of some project; however, all staff often are not aware of all unit projects. Along with the RICU projects, the posted data from out come measures, so that staff can link projects directly with results. The staff is educated regarding the stepwise process of transformational charge and their ability to see the larger picture—how change in care can prove outcomes—is increasing. The changes brought about by the stre process model resulted in a RICU staff view of "that's the way we with here in RICU," so that these new approaches are institutionalized to the local (RICU) level.

At the system level in Intermountain Haddhcare, the RICU has become recognized as a leader in developing particles of care. Teamwork approaches and the nurse as the central team member also have received system recognition. Nursing research and development projects in the RICU were instrumental in helping Loss Hospital to achieve magnet nursing status. Development of the intensive Medicine Clinical Program across Intermountain Healthcar, has allowed other ICUs to benefit from the lessons learned in the RICU. LDS Hospital's RICU and staff are now, after 7 years, being recognized for their contribution to patient care. The care process model has of the care process). The authors have shared care process protocols, data collection tools, and management strategies to bring about lasting changes. At a more global level, the authors have shared some of their experiences with fellow members of the Institute for Healthcare Improvement's 100K Lives Campaign. They also have presented some of their results in national forums [22,23] and are beginning to publish them in peer-reviewed journals [19]. These successes are shared with staff, fostering pride in collective accomplishments.

Reliability and quality in ICU care delivery

Numerous publications have highlighted problems in the quality and reliability of healthcare. The most important consensus statement comes from the 1999 Institute of Medicine assessment that almost 100,000 patients suffer avoidable death in American hospitals each year [24]. Furthermore,

there is evidence that this situation has not improved much 5 years later [25]. The Institute for Healthcare Improvement (www.ihi.org) has taken a leading role in improving healthcare reliability. Unfortunately, recent reports indicate reliability of performance in accepted healthcare interventions is approximately 55% [26].

In the ICU, reliability of system performance is equally a key concern. Step 7 (Consolidating improvements and producing still more change) and Step 8 (Institutionalizing new approaches) provide a pathway out of-the reliability dilemma. The authors created an ICU dashboard using time series plots of all key ICU processes that allow ICU leadership to verify reliable performance over time. Such an approach ensures that new projects lead to sustained institutional reliability.

Early activity—a case study of successful change in the ICU

Patients often have persistent weakness with motor and sensory deficits, fatigue, and difficulty with mobilization after prolonged hospitalization [29]. Prolonged immobilization may play a significant role in the neuromuscular abnormalities and complicate the clinical course of most critically ill patients [30]. The authors developed their activity protocol to address prob-

Early activity protocol Early activity is begun when the patient achieves initial physiological stabilization and continues through the ICU stay. Initiation of activity is Remission and continues through the ICU stay. Initiation of activity is criterion to begin activity requires the patient to respond to work it tion (purposeful response). The 0.6 and positive end expiratory pressure (PEEP) no more than 10 cm H_2O . The circulatory criteria are the absence of orthostatic hypotension and catecholamine drips. All patients are assessed to determine if they met early activity criteria within 24 hours of RICU admission and daily thereafter. Detailed information regarding the activity protocol is available elsewhere [19].

> Each activity requires the physical therapist, respiratory therapist, nurse, and critical care technician to work as a team. Activities begin with sitting on the edge of hospital bed without back support, then sitting in a chair after transfer from the hospital bed, and finally ambulating with and then without assistance using a walker or support from the RICU staff. During ambulation, a physical therapy technician with a wheelchair follows behind the patient in case of sudden fatigue or any adverse event. The goal of the activity protocol is to ambulate more than 100 feet before RICU discharge.

The authors progressively increase the activity level (eg, from sitting in chair to ambulating) in twice-daily physical therapy sessions. If activity is suspended for any reason, activity is re-evaluated daily during team rounds until reinitiated [19].

Measuring effectiveness of the activity protocol

The authors studied the safety and feasibility of activity in the RICU including a total of 1449 activity events. The activity events included 233 (16%) sitting on a bed, 454 (31%) sitting in a chair, and 762 (53%) ambulating [19]. The authors also monitored adverse activity-related events with a frequency of less than 1%, including fall to the knees without injury, feeding tube removal, systolic blood pressure (BP) greater than 200 mm Hg, system tolic BP less than 90 mm Hg, and desaturation less than 80%. The apprese events did not lead to extubation, injury, prolonged ICU or hospital stay, or increased costs [19].

On the last full day of RICU stay, the median distant ambulated by survivors was 200 feet (mean 212 ± 178 feet, range 1 to 600 feet). These data include an assigned ambulation distance of 5 ro feet for all patients whose activity level was sitting on a bed or in a shair or no activity. The survivors' activity level on the last day of RICO treatment was: 2.4% had no activity; 4.7% sat on bed; 15.3% sat in the chair; 8.2% ambulated up to 100 feet, and 69.4% ambulated over 100 feet.

Since the implementation of the care process model with the early activity program, the mean RICU and hospital length of stay for respiratory failure patients has feelined (Fig. 4). The mean RICU length of stay was 13 days in 2000 10 days in 2005. During the same period of time, performance of theotomy declined from 29% less than 5%, and weaning failure declined REFMINES

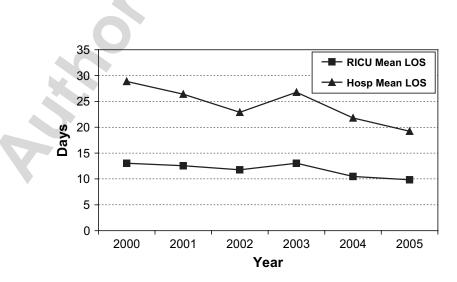


Fig. 4. Mean RICU and hospital length of stay for respiratory failure patients over time. The mean RICU length of stay declined from a mean of 13 days in 2000 to 10 days in 2005, and hospital length of stay declined from a mean of 28 days in 2000 to 24 days in 2005.

from 12% to 3% (Fig. 5). It should be noted that tracheostomy usually is done for weaning failure and not as part of routine care in mechanically ventilated patients. Additional factors may have played a role, but early activity along with sedation and mechanical ventilation management are likely key contributors to this success.

The cost of improvement

One of the key considerations in any improvement process is how the costs of improvement are borne. It is almost always necessary to fund improvements in a budget-neutral manner. If there is no new capital, then one must learn to work smarter, because asking staff to work harder over the long run is not viable. Although many quality improvement processes save money, the insurance companies that pay for health care—rather than the input ovement process or the institution—typically realize such savings. This prevents garnering the savings from the improvement processes to self fund the project or to capture additional funding from the administration.

The changes in care made in the RICU were instituted without new funding. In fact, the RICU operated under a reflected budget over much of its existence, as it was set up initially as a step-down unit, even though it began to function almost immediately as a step-down unit, even though it began to function, the RICU's funding per day of ICU. Following budget reorganization, the RICU's funding per day of ICU care was still lower than the other medical ICUs to hospital (see Fig. 2).

Even while the articlors changed the structure of ICU care and reduced length of stay they tried to hold ICU costs constant (see Fig. 2). Note that unit tors were constant in terms of cost per day (see Fig. 2), while cost for case decreased (see Fig. 1), as the authors were successful in Tracheceter

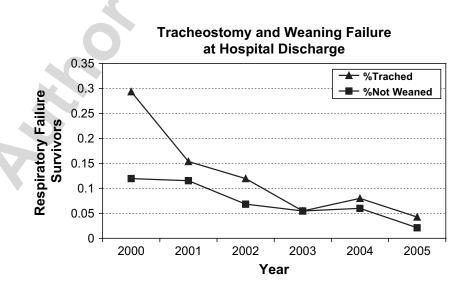


Fig. 5. Declining tracheostomy and weaning failure at hospital discharge over time. Tracheostomy usually is done for weaning failure and not as part of routine care in mechanically ventilated patients.

reducing the RICU length of stay (see Fig. 4). Another factor in determining cost is the degree of patient illness (acuity). One standard metric for acuity is the acute physiologic score (APS), the acute component of an Acute Physiology and Chronic Health Evaluation (APACHE) II score. The RICU APS scores are roughly comparable to the other medical ICUs at LDS Hospital (Fig. 6), so that the lower cost per day of care (see Fig. 2) was not on the basis of less ill patients. These figures show that the authors were able to restructure the RICU, including the changes in activity program, without needing or receiving any additional funding from LDS Hospital administration. These achievements clearly required a dedicated RICU staff.

Improving the respiratory ICU safety and teamwork climate

Gener respiratory ICU safety and teamwork climate The climate (culture) of an institution is talked about frequently, yet it hard to understand fundamentally. Survey tools developed to d colleagues [15] allow a semiquantitative ture. As with cost, the auttine is hard to understand fundamentally. Survey tools developed by Sexton and colleagues [15] allow a semiquantitative assessment of healthcare culture. As with cost, the authors wanted to make sure that their improvements were not made at the expense of deteriorating unit culture. The authors' anecdotal experience has been the climate improves when front-line staff is engaged in meaningful projects to improve patient care. Such projects tend to give the sense of wnership, such as "This is how we do things in our ICU..." Find compares the RICU safety climate with other ICUs in the International Healthcare system. Fig. 8 compares the RICU teamwork climete with other ICUs in the Intermountain Healthcare sys-Permission provent activities, but the data do not suggest any problems associated with the improvement environment. The

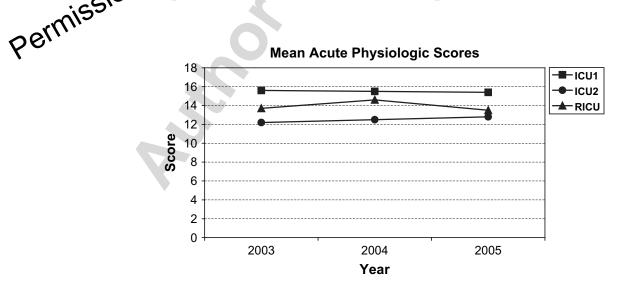
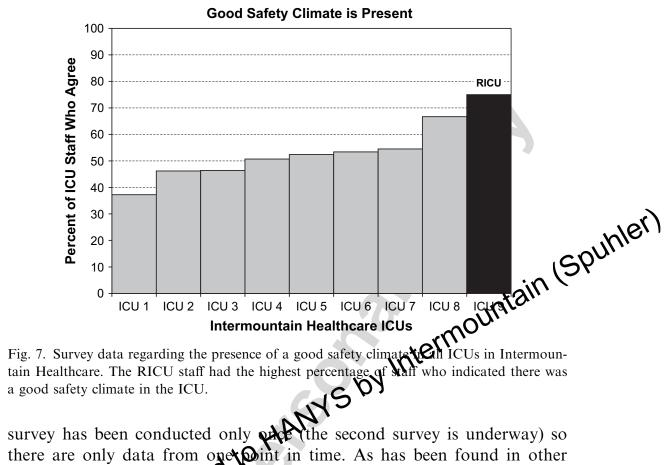
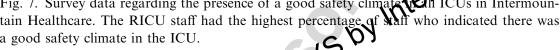


Fig. 6. Mean acute physiologic scores for three ICUs at LDS Hospital. Note that the mean acute physiologic scores for respiratory failure patients in the RICU fall between those in patients treated in LDS Hospital's other medical ICUs.

HOPKINS et al





there are only data from one wint in time. As has been found in other surveys of ICU culture second here remains considerable room for improve-Grar ment (see Fig. 8)

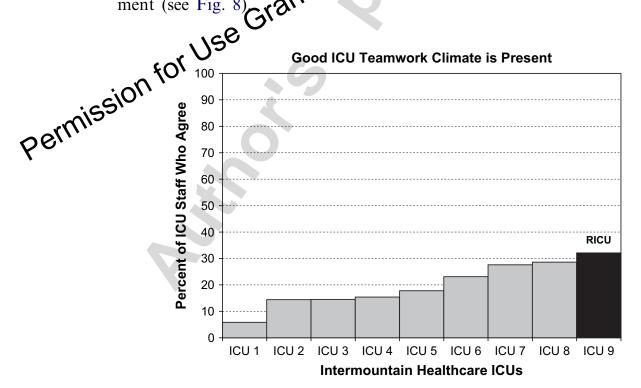


Fig. 8. Survey data regarding the presence of a good teamwork climate in all ICUs in Intermountain Healthcare. The RICU staff had the highest percentage of staff who indicated that there was a good teamwork climate in the ICU.

Summary

ICU culture can be transformed in a way that results in improved and more reliable care, including early mobility, while stabilizing or even decreasing cost. A side benefit of front-line staff involvement in improvement projects has been the simultaneous development of a culture of safety and teamwork.

Acknowledgments

Laujian, Lauissa Rodri-La Larissa Rodri-La Larissa Rodri-Lauissa Rodri-APRN for their input and for reviewing the manuscript, to Larissa Rodriguez for database support and graphics, and to Nathan Dean, MD, reviewing the manuscript.

- 2002;18(3):461-76. <u>`</u>
- [4] Wagner DP. Ecolor of prolonged mechanical ventilation. Am Rev Respir Dis 1989;140:

- Permission Statistics. Health, United States, 2003. Hyattsville (MD): inquinal Center for Health Statistics; 2003. Maly BJ, Rudy EB, Thompson KS, et al. Development of a special care unit for chronically critically ill patients. Heart Lung 1991;20(1):45–51. [7] Daly BJ, Phelps C, Rudy EB. A nurse-managed special -31–8.
 - [8] Gracey DR, Naessens JM, Viggiano RW, et al. Outcome of patients cared for in a ventilatordependent unit in a general hospital. Chest 1995;107(2):494-9.
 - [9] Gracey DR, Hardy DC, Naessens JM, et al. The Mayo Ventilator-Dependent Rehabilitation Unit: a 5-year experience. Mayo Clin Proc 1997;72(1):13-9.
 - [10] Rudy EB, Daly BJ, Douglas S, et al. Patient outcomes for the chronically critically ill: special care unit versus intensive care unit. Nurs Res 1995;44(6):324-31.
 - [11] Scheinhorn DJ, Artinian BM, Catlin JL. Weaning from prolonged mechanical ventilation. The experience at a regional weaning center. Chest 1994;105(2):534-9.
 - [12] Burns SM, Daly B, Tice P. Being led down the critical pathway: a perspective on the importance of care managers vs critical pathways for patients requiring prolonged mechanical ventilation. Crit Care Nurse 1997;17(6):70-5.
 - [13] Garland A. Improving the ICU: part 2. Chest 2005;127(6):2165-79.
 - [14] Langley GL, Nolan KM, Nolan TW, et al. The improvement guide: a practical approach to enhancing organizational performance. San Francisco (CA): Jossey-Bass Publishers; 1996.
 - [15] Sexton JB, Thomas EJ, Helmreich RL. Error, stress, and teamwork in medicine and aviation: cross-sectional surveys. BMJ 2000;320(7237):745-9.

HOPKINS et al

- [16] Baggs JG, Schmitt MH, Mushlin AI, et al. Nurse-physician collaboration and satisfaction with the decision-making process in three critical care units. Am J Crit Care 1997;6(5):393–9.
- [17] Clemmer TP, Spuhler VJ, Berwick DM, et al. Cooperation: the foundation of improvement. Ann Intern Med 1998;128(12 Pt 1):1004-9.
- [18] Kotter JP. Leading change: why transformation efforts fail. Harv Bus Rev. 1995; Product Number 4231:57-67.
- [19] Bailey P, Thomsen GE, Spuhler VJ, et al. Early activity is feasible and safe in respiratory failure patients. Crit Care Med, in press.
- [20] Pandharipande P, Ely EW. Sedative and analgesic medications: risk factors for delirium and sleep disturbances in the critically ill. Crit Care Clin 2006;22(2):313-27, vii.
- [21] Reishtein JL. Sleep in mechanically ventilated patients. Crit Care Nurs Clin North Am 2005; 17(3):251-5.
- [22] Thomsen GE, Bezdjian L, Spuhler VJ, et al. Early activity is safe in respiratory failure
- [23] Bailey P, Thomsen GE, Bezdjian L, et al. The progression of early activity in mechanically public for the progression of early activity in mechanically public for the progression of early activity in mechanically public for the progression of early activity in the progression of early activit
- Washington, DC: National Academy Press; 1999.
- [25] Leape LL, Berwick DM. Five years after To Err is Human: what have workerned? JAMA 2005;293(19):2384-90.
- [26] McGlynn EA, Asch SM, Adams J, et al. The quality of health part celivered to adults in the United States. N Engl J Med 2003;348(26):2635-45.
- [27] Jones C, Griffiths RD. Identifying postintensive care patients who may need physical rehabilitation. Clin Invest Med 2000;11(1):3.
- [28] Orme J Jr, Romney JS, Hopkins RO, et al. Dumonary function and health-related quality of life in survivors of acute respiratory ditress syndrome. Am J Respir Crit Care Med 2003; 167(5):690–4 167(5):690-4.
- [29] Fletcher SN, Kennedy DD sh IR, et al. Persistent neuromuscular and neurophysiologic abnormalities in long-torm survivors of prolonged critical illness. Crit Care Med 2003;31(4): 1012-6.
- [30] de Jonghe Boastuji-Garin S, Sharshar T, et al. Does ICU-acquired paresis lengthen
- JB, Helmreich RL, Neilands TB, et al. The Safety Attitudes Questionnaire: Res 2006;6:44.